

FHSST Authors

# The Free High School Science Texts: Textbooks for High School Students Studying the Sciences Chemistry Grades 10 - 12

Version 0 November 9, 2008 Copyright 2007 "Free High School Science Texts"

Permission **is** granted to copy, distribute and/or modify this document under the terms of the GNU Free Documentation License, Version 1.2 or any later version published by the Free Software Foundation; with no Invariant Sections, no Front-Cover Texts, and no Back-Cover Texts. A copy of the license is included in the section entitled "GNU Free Documentation License".



Did you notice the **FREEDOMS** we've granted you?

Our copyright license is **different!** It grants freedoms rather than just imposing restrictions like all those other textbooks you probably own or use.

- We know people copy textbooks illegally but we would LOVE it if you copied our's go ahead copy to your hearts content, **legally!**
- Publishers' revenue is generated by controlling the market, we don't want any money, go ahead, distribute our books far and wide we DARE you!
- Ever wanted to change your textbook? Of course you have! Go ahead, change ours, make your own version, get your friends together, rip it apart and put it back together the way you like it. That's what we really want!
- Copy, modify, adapt, enhance, share, critique, adore, and contextualise. Do it all, do it with your colleagues, your friends, or alone but get involved! Together we can overcome the challenges our complex and diverse country presents.
- So what is the catch? The only thing you can't do is take this book, make a few changes and then tell others that they can't do the same with your changes. It's share and share-alike and we know you'll agree that is only fair.
- These books were written by volunteers who want to help support education, who want the facts to be freely available for teachers to copy, adapt and re-use. Thousands of hours went into making them and they are a gift to everyone in the education community.

### FHSST Core Team

Mark Horner ; Samuel Halliday ; Sarah Blyth ; Rory Adams ; Spencer Wheaton

### FHSST Editors

Jaynie Padayachee ; Joanne Boulle ; Diana Mulcahy ; Annette Nell ; René Toerien ; Donovan Whitfield

### FHSST Contributors

Rory Adams ; Prashant Arora ; Richard Baxter ; Dr. Sarah Blyth ; Sebastian Bodenstein ; Graeme Broster ; Richard Case ; Brett Cocks ; Tim Crombie ; Dr. Anne Dabrowski ; Laura Daniels ; Sean Dobbs ; Fernando Durrell ; Dr. Dan Dwyer ; Frans van Eeden ; Giovanni Franzoni ; Ingrid von Glehn ; Tamara von Glehn ; Lindsay Glesener ; Dr. Vanessa Godfrey ; Dr. Johan Gonzalez ; Hemant Gopal ; Umeshree Govender ; Heather Gray ; Lynn Greeff ; Dr. Tom Gutierrez ; Brooke Haag ; Kate Hadley ; Dr. Sam Halliday ; Asheena Hanuman ; Neil Hart ; Nicholas Hatcher; Dr. Mark Horner; Robert Hovden; Mfandaidza Hove; Jennifer Hsieh; Clare Johnson ; Luke Jordan ; Tana Joseph ; Dr. Jennifer Klay ; Lara Kruger ; Sihle Kubheka ; Andrew Kubik ; Dr. Marco van Leeuwen ; Dr. Anton Machacek ; Dr. Komal Maheshwari ; Kosma von Maltitz ; Nicole Masureik ; John Mathew ; JoEllen McBride ; Nikolai Meures ; Riana Meyer ; Jenny Miller ; Abdul Mirza ; Asogan Moodaly ; Jothi Moodley ; Nolene Naidu ; Tyrone Negus ; Thomas O'Donnell ; Dr. Markus Oldenburg ; Dr. Jaynie Padayachee ; Nicolette Pekeur ; Sirika Pillay ; Jacques Plaut ; Andrea Prinsloo ; Joseph Raimondo ; Sanya Rajani ; Prof. Sergey Rakityansky ; Alastair Ramlakan ; Razvan Remsing ; Max Richter ; Sean Riddle ; Evan Robinson ; Dr. Andrew Rose ; Bianca Ruddy ; Katie Russell ; Duncan Scott ; Helen Seals ; Ian Sherratt ; Roger Sieloff ; Bradley Smith ; Greg Solomon ; Mike Stringer ; Shen Tian ; Robert Torregrosa ; Jimmy Tseng ; Helen Waugh ; Dr. Dawn Webber ; Michelle Wen ; Dr. Alexander Wetzler ; Dr. Spencer Wheaton ; Vivian White ; Dr. Gerald Wigger ; Harry Wiggins ; Wendy Williams ; Julie Wilson ; Andrew Wood ; Emma Wormauld ; Sahal Yacoob ; Jean Youssef

Contributors and editors have made a sincere effort to produce an accurate and useful resource. Should you have suggestions, find mistakes or be prepared to donate material for inclusion, please don't hesitate to contact us. We intend to work with all who are willing to help make this a continuously evolving resource!

### www.fhsst.org

# Contents

I	Int	roduction	1
11	M	atter and Materials	3
1	Clas	sification of Matter - Grade 10	5
	1.1	Mixtures	5
		1.1.1 Heterogeneous mixtures	6
		1.1.2 Homogeneous mixtures	6
		1.1.3 Separating mixtures	7
	1.2	Pure Substances: Elements and Compounds	9
		1.2.1 Elements	9
		1.2.2 Compounds	9
	1.3	Giving names and formulae to substances	10
	1.4	Metals, Semi-metals and Non-metals	13
		1.4.1 Metals	13
		1.4.2 Non-metals	14
		1.4.3 Semi-metals	14
	1.5	Electrical conductors, semi-conductors and insulators	14
	1.6	Thermal Conductors and Insulators	15
	1.7	Magnetic and Non-magnetic Materials	17
	1.8	Summary	18
2	Wha	at are the objects around us made of? - Grade 10	21
	2.1	Introduction: The atom as the building block of matter	21
	2.2	Molecules	21
		2.2.1 Representing molecules	21
	2.3	Intramolecular and intermolecular forces	25
	2.4	The Kinetic Theory of Matter	26
	2.5	The Properties of Matter	28
	2.6	· Summary	31
2	<b>-</b> .		25
3			35
	3.1	Models of the Atom	35
		3.1.1 The Plum Pudding Model	35
		3.1.2 Rutherford's model of the atom	36

		3.1.3 The Bohr Model	87
	3.2	How big is an atom?	88
		3.2.1 How heavy is an atom?	88
		3.2.2 How big is an atom?	88
	3.3	Atomic structure	8
		3.3.1 The Electron	39
		3.3.2 The Nucleus	39
	3.4	Atomic number and atomic mass number	0
	3.5	lsotopes	2
		3.5.1 What is an isotope?	2
		3.5.2 Relative atomic mass	5
	3.6	Energy quantisation and electron configuration	6
		3.6.1 The energy of electrons	6
		3.6.2 Energy quantisation and line emission spectra 4	7
		3.6.3 Electron configuration	7
		3.6.4 Core and valence electrons	51
		3.6.5 The importance of understanding electron configuration 5	51
	3.7	Ionisation Energy and the Periodic Table	3
		3.7.1 lons	53
		3.7.2 Ionisation Energy	5
	3.8	The Amongsment of Atoms in the Davidia Table	6
	3.0	The Arrangement of Atoms in the Periodic Table 5	0
	3.0		6
	3.0	3.8.1 Groups in the periodic table	
	3.9	3.8.1 Groups in the periodic table       5         3.8.2 Periods in the periodic table       5	6
4	3.9	3.8.1 Groups in the periodic table       5         3.8.2 Periods in the periodic table       5         Summary       5	6 8
4	3.9	3.8.1 Groups in the periodic table       5         3.8.2 Periods in the periodic table       5         Summary       5	6 8 9 <b>3</b>
4	3.9 Ator	3.8.1 Groups in the periodic table       5         3.8.2 Periods in the periodic table       5         Summary       5 <b>ic Combinations - Grade 11</b> 6         Why do atoms bond?       6	6 8 9 <b>3</b>
4	3.9 <b>Ator</b> 4.1	3.8.1 Groups in the periodic table       5         3.8.2 Periods in the periodic table       5         Summary       5 <b>ic Combinations - Grade 11</b> 6         Why do atoms bond?       6         Energy and bonding       6	56 58 59 <b>3</b>
4	<ul><li>3.9</li><li>Ator</li><li>4.1</li><li>4.2</li></ul>	3.8.1 Groups in the periodic table       5         3.8.2 Periods in the periodic table       5         Summary       5 <b>ic Combinations - Grade 11</b> 6         Why do atoms bond?       6         Energy and bonding       6         What happens when atoms bond?       6	56 58 59 <b>3</b> 53
4	<ul> <li>3.9</li> <li>Ator</li> <li>4.1</li> <li>4.2</li> <li>4.3</li> </ul>	3.8.1 Groups in the periodic table       5         3.8.2 Periods in the periodic table       5         Summary       5 <b>ic Combinations - Grade 11</b> 6         Why do atoms bond?       6         Energy and bonding       6         What happens when atoms bond?       6         Covalent Bonding       6	56 58 59 53 53 55
4	<ul> <li>3.9</li> <li>Ator</li> <li>4.1</li> <li>4.2</li> <li>4.3</li> </ul>	3.8.1 Groups in the periodic table       5         3.8.2 Periods in the periodic table       5         Summary       5 <b>ic Combinations - Grade 11</b> 6         Why do atoms bond?       6         Energy and bonding       6         What happens when atoms bond?       6         Covalent Bonding       6         4.4.1 The nature of the covalent bond       6	i6 i8 i9 <b>3</b> i3 i5 i5
4	<ul> <li>3.9</li> <li>Ator</li> <li>4.1</li> <li>4.2</li> <li>4.3</li> <li>4.4</li> </ul>	3.8.1 Groups in the periodic table       5         3.8.2 Periods in the periodic table       5         Summary       5 <b>ic Combinations - Grade 11</b> 6         Why do atoms bond?       6         Energy and bonding       6         What happens when atoms bond?       6         Covalent Bonding       6         4.4.1 The nature of the covalent bond       6         Lewis notation and molecular structure       6	i6 i8 i9 <b>3</b> i3 i5 i5 i5
4	<ul> <li>3.9</li> <li>Ator</li> <li>4.1</li> <li>4.2</li> <li>4.3</li> <li>4.4</li> <li>4.5</li> </ul>	3.8.1 Groups in the periodic table       5         3.8.2 Periods in the periodic table       5         Summary       5 <b>ic Combinations - Grade 11</b> 6         Why do atoms bond?       6         Energy and bonding       6         What happens when atoms bond?       6         Covalent Bonding       6         4.4.1 The nature of the covalent bond       6         Lewis notation and molecular structure       6	i6 i8 i9 <b>.3</b> i3 i5 i5 i5 i9 2
4	<ul> <li>3.9</li> <li>Ator</li> <li>4.1</li> <li>4.2</li> <li>4.3</li> <li>4.4</li> <li>4.5</li> </ul>	3.8.1 Groups in the periodic table       5         3.8.2 Periods in the periodic table       5         Summary       5         sic Combinations - Grade 11       6         Why do atoms bond?       6         Energy and bonding       6         What happens when atoms bond?       6         Covalent Bonding       6         4.4.1 The nature of the covalent bond       6         Lewis notation and molecular structure       6         Electronegativity       7         4.6.1 Non-polar and polar covalent bonds       7	i6 i8 i9 <b>.3</b> i3 i5 i5 i5 i9 2
4	<ul> <li>3.9</li> <li>Ator</li> <li>4.1</li> <li>4.2</li> <li>4.3</li> <li>4.4</li> <li>4.5</li> </ul>	3.8.1       Groups in the periodic table       5         3.8.2       Periods in the periodic table       5         Summary       5         sic Combinations - Grade 11       6         Why do atoms bond?       6         Energy and bonding       6         What happens when atoms bond?       6         Covalent Bonding       6         Lewis notation and molecular structure       6         Electronegativity       7         4.6.1       Non-polar and polar covalent bonds       7         4.6.2       Polar molecules       7	i6 i8 i9 <b>3</b> i3 i5 i5 i5 i5 i2 i3 i3 i5 i5 i5 i2 i3 i3 i3 i5 i5 i5 i5 i5 i5 i5 i5 i5 i5 i5 i5 i5
4	<ul> <li>3.9</li> <li>Ator</li> <li>4.1</li> <li>4.2</li> <li>4.3</li> <li>4.4</li> <li>4.5</li> <li>4.6</li> </ul>	3.8.1 Groups in the periodic table       5         3.8.2 Periods in the periodic table       5         Summary       5         sic Combinations - Grade 11       6         Why do atoms bond?       6         Energy and bonding       6         What happens when atoms bond?       6         Covalent Bonding       6         Lewis notation and molecular structure       6         Electronegativity       7         4.6.1 Non-polar and polar covalent bonds       7         4.6.2 Polar molecules       7         Ionic Bonding       7	i6 i8 i9 <b>3</b> i3 i3 i5 i5 i9 2 3 3
4	<ul> <li>3.9</li> <li>Ator</li> <li>4.1</li> <li>4.2</li> <li>4.3</li> <li>4.4</li> <li>4.5</li> <li>4.6</li> </ul>	3.8.1       Groups in the periodic table       5         3.8.2       Periods in the periodic table       5         Summary       5         sic Combinations - Grade 11       6         Why do atoms bond?       6         Energy and bonding       6         What happens when atoms bond?       6         Covalent Bonding       6         Lewis notation and molecular structure       6         Electronegativity       7         4.6.1       Non-polar and polar covalent bonds       7         4.6.2       Polar molecules       7         Ionic Bonding       7         4.7.1       The nature of the ionic bond       7	i6       i8       i9       i3       i3       i5       i5       i9       i2       i3       i4         i6       i8       i9       i3       i3       i5       i5       i9       i2       i3       i4         i6       i8       i9       i3       i3       i5       i5       i9       i2       i3       i4         i6       i8       i9       i3       i3       i5       i5       i9       i2       i3       i4         i7       i8       i8       i9       i8       i8       i8       i8       i9       i8
4	<ul> <li>3.9</li> <li>Ator</li> <li>4.1</li> <li>4.2</li> <li>4.3</li> <li>4.4</li> <li>4.5</li> <li>4.6</li> </ul>	3.8.1       Groups in the periodic table       5         3.8.2       Periods in the periodic table       5         Summary       5         sic Combinations - Grade 11       6         Why do atoms bond?       6         Energy and bonding       6         What happens when atoms bond?       6         Covalent Bonding       6         Lewis notation and molecular structure       6         Electronegativity       7         4.6.1       Non-polar and polar covalent bonds       7         4.6.2       Polar molecules       7         Ionic Bonding       7         4.7.1       The nature of the ionic bond       7         4.7.2       The crystal lattice structure of ionic compounds       7	i6         i8         i9         i3         i3         i5         i5         i5         i6         i8         i9         i3         i3         i5
4	<ul> <li>3.9</li> <li>Ator</li> <li>4.1</li> <li>4.2</li> <li>4.3</li> <li>4.4</li> <li>4.5</li> <li>4.6</li> </ul>	3.8.1       Groups in the periodic table       5         3.8.2       Periods in the periodic table       5         Summary       5         sic Combinations - Grade 11       6         Why do atoms bond?       6         Energy and bonding       6         What happens when atoms bond?       6         Covalent Bonding       6         Version of the covalent bond       6         Lewis notation and molecular structure       6         Electronegativity       7         4.6.1       Non-polar and polar covalent bonds       7         4.6.2       Polar molecules       7         Ionic Bonding       7         4.7.1       The nature of the ionic bond       7         4.7.2       The crystal lattice structure of ionic compounds       7         4.7.3       Properties of lonic Compounds       7	i6       i8       i9       i3       i3       i5       i5       i9       i2       i3       i4       i4         i6       i8       i9       i3       i3       i5       i5       i5       i9       i2       i3       i4       i4       i6
4	<ul> <li>3.9</li> <li>Ator</li> <li>4.1</li> <li>4.2</li> <li>4.3</li> <li>4.4</li> <li>4.5</li> <li>4.6</li> <li>4.7</li> </ul>	3.8.1       Groups in the periodic table       5         3.8.2       Periods in the periodic table       5         Summary       5         sic Combinations - Grade 11       6         Why do atoms bond?       6         Energy and bonding       6         What happens when atoms bond?       6         Covalent Bonding       6         4.4.1       The nature of the covalent bond       6         Lewis notation and molecular structure       6         Electronegativity       7         4.6.1       Non-polar and polar covalent bonds       7         4.6.2       Polar molecules       7         Ionic Bonding       7         4.7.1       The nature of the ionic bond       7         4.7.2       The crystal lattice structure of ionic compounds       7         4.7.3       Properties of lonic Compounds       7         Metallic bonds       7	i6       i8       i9       i3       i3       i5       i5       i9       i2       i3       i4       i4       i6         i6       i8       i9       i3       i3       i5       i5       i5       i9       i2       i3       i4       i4       i6       i6         i6       i8       i9       i3       i3       i5       i5       i9       i2       i3       i4       i4       i6       i6         i7       i8       i8       i9       i8       i8       i9       i8       i8       i9       i8       i9       i8       i8

	4.9	Writing chemical formulae
		4.9.1 The formulae of covalent compounds
		4.9.2 The formulae of ionic compounds $\ldots \ldots 80$
	4.10	The Shape of Molecules
		4.10.1 Valence Shell Electron Pair Repulsion (VSEPR) theory $\hdots\hdo$
		4.10.2 Determining the shape of a molecule
	4.11	Oxidation numbers
	4.12	Summary
5	Inte	rmolecular Forces - Grade 11 91
	5.1	Types of Intermolecular Forces
	5.2	$Understanding\ intermolecular\ forces \qquad \ldots \qquad \ldots \qquad \ldots \qquad . \qquad . \qquad . \qquad . \qquad . \qquad . \qquad .$
	5.3	Intermolecular forces in liquids
	5.4	Summary
6	Solu	tions and solubility - Grade 11 101
	6.1	Types of solutions
	6.2	Forces and solutions
	6.3	Solubility
	6.4	Summary
7	Ator	nic Nuclei - Grade 11 107
	7.1	Nuclear structure and stability
	7.2	The Discovery of Radiation
	7.3	Radioactivity and Types of Radiation
		7.3.1 Alpha ( $lpha$ ) particles and alpha decay
		7.3.2 Beta ( $\beta$ ) particles and beta decay $\ldots \ldots 109$
		7.3.3 Gamma ( $\gamma$ ) rays and gamma decay
	7.4	Sources of radiation
		7.4.1 Natural background radiation
		7.4.2 Man-made sources of radiation
	7.5	The 'half-life' of an element
	7.6	The Dangers of Radiation
	7.7	The Uses of Radiation
	7.8	Nuclear Fission
		7.8.1 The Atomic bomb - an abuse of nuclear fission
		7.8.2 Nuclear power - harnessing energy
	7.9	Nuclear Fusion
	7.10	Nucleosynthesis
		7.10.1 Age of Nucleosynthesis (225 s - $10^3$ s)
		7.10.2 Age of lons $(10^3 \text{ s} - 10^{13} \text{ s})$
		7.10.3 Age of Atoms $(10^{13} \text{ s} - 10^{15} \text{ s})$
		/
		7.10.3 Age of Atoms (10-5 S - 10-5 S)       122         7.10.4 Age of Stars and Galaxies (the universe today)       122

8	Ther	rmal Properties and Ideal Gases - Grade 11 1	25
	8.1	A review of the kinetic theory of matter $\ldots$ $\ldots$ $\ldots$ $\ldots$ $\ldots$ $1$	.25
	8.2	Boyle's Law: Pressure and volume of an enclosed gas	.26
	8.3	Charles's Law: Volume and Temperature of an enclosed gas	.32
	8.4	The relationship between temperature and pressure $\ldots \ldots \ldots$	.36
	8.5	The general gas equation	.37
	8.6	The ideal gas equation	.40
	8.7	Molar volume of gases	.45
	8.8	Ideal gases and non-ideal gas behaviour	.46
	8.9	Summary	.47
9	Orga	anic Molecules - Grade 12 1	51
	9.1	What is organic chemistry?	.51
	9.2	Sources of carbon	.51
	9.3	Unique properties of carbon	.52
	9.4	Representing organic compounds	.52
		9.4.1 Molecular formula	.52
		9.4.2 Structural formula	.53
		9.4.3 Condensed structural formula	.53
	9.5	Isomerism in organic compounds	.54
	9.6	Functional groups	.55
	9.7	The Hydrocarbons	.55
		9.7.1 The Alkanes	.58
		9.7.2 Naming the alkanes	.59
		9.7.3 Properties of the alkanes	.63
		9.7.4 Reactions of the alkanes	.63
		9.7.5 The alkenes	.66
		9.7.6 Naming the alkenes	.66
		9.7.7 The properties of the alkenes	.69
		9.7.8 Reactions of the alkenes	.69
		9.7.9 The Alkynes	.71
		9.7.10 Naming the alkynes	.71
	9.8	The Alcohols	.72
		9.8.1 Naming the alcohols	.73
		9.8.2 Physical and chemical properties of the alcohols	.75
	9.9	Carboxylic Acids	.76
		9.9.1 Physical Properties	.77
		9.9.2 Derivatives of carboxylic acids: The esters	.78
	9.10	The Amino Group	.78
	9.11	The Carbonyl Group	.78
	9.12	Summary	.79

10	Orga	nnic Macromolecules - Grade 12	185
	10.1	Polymers	185
	10.2	How do polymers form?	186
		10.2.1 Addition polymerisation	186
		10.2.2 Condensation polymerisation	188
	10.3	The chemical properties of polymers	190
	10.4	Types of polymers	191
	10.5	Plastics	191
		10.5.1 The uses of plastics	192
		10.5.2 Thermoplastics and thermosetting plastics	194
		10.5.3 Plastics and the environment	195
	10.6	Biological Macromolecules	196
		10.6.1 Carbohydrates	197
		10.6.2 Proteins	199
		10.6.3 Nucleic Acids	202
	10.7	Summary	204
			200
	C	hemical Change	209
11	Phys	sical and Chemical Change - Grade 10	211
	11.1	Physical changes in matter	211
	11.2	Chemical Changes in Matter	212
		11.2.1 Decomposition reactions	213
		11.2.2 Synthesis reactions	214
	11.3	Energy changes in chemical reactions	217
	11.4	Conservation of atoms and mass in reactions	217
	11.5	Law of constant composition	219
	11.6	Volume relationships in gases	219
	11.7	Summary	220
12	Repr	resenting Chemical Change - Grade 10	223
	12.1	Chemical symbols	223
	12.2	Writing chemical formulae	224
	12.3	Balancing chemical equations	224
		12.3.1 The law of conservation of mass	224
		12.3.2 Steps to balance a chemical equation	226
	12.4	State symbols and other information	230
	12.5	Summary	232
13	Qua	ntitative Aspects of Chemical Change - Grade 11	233

13.1	The Mole	33
13.2	Molar Mass	35
13.3	An equation to calculate moles and mass in chemical reactions	37

13.4	${\sf Molecules \ and \ compounds}  \ldots  \ldots  \ldots  \ldots  \ldots  \ldots  \ldots  \ldots  \ldots  $
13.5	The Composition of Substances
13.6	Molar Volumes of Gases
13.7	Molar concentrations in liquids
13.8	Stoichiometric calculations
13.9	Summary
11 Eno	rgy Changes In Chemical Reactions - Grade 11 255
	What causes the energy changes in chemical reactions?
	Exothermic and endothermic reactions
	The heat of reaction
	Examples of endothermic and exothermic reactions
	Spontaneous and non-spontaneous reactions
	Activation energy and the activated complex
	Summary
14.7	Summary
15 Тур	es of Reactions - Grade 11 267
15.1	Acid-base reactions
	15.1.1 What are acids and bases?
	15.1.2 Defining acids and bases
	15.1.3 Conjugate acid-base pairs
	15.1.4 Acid-base reactions
	15.1.5 Acid-carbonate reactions
15.2	Redox reactions
	15.2.1 Oxidation and reduction
	15.2.2 Redox reactions
15.3	Addition, substitution and elimination reactions
	15.3.1 Addition reactions
	15.3.2 Elimination reactions
	15.3.3 Substitution reactions
15.4	Summary
16 Dec	ation Dates Crada 12 207
	ction Rates - Grade 12 287
	Introduction
	Factors affecting reaction rates    289
	Reaction rates and collision theory
	Measuring Rates of Reaction
	Mechanism of reaction and catalysis
16.6	Chemical equilibrium
	16.6.1 Open and closed systems
	16.6.2 Reversible reactions
	16.6.3 Chemical equilibrium
16.7	The equilibrium constant

353

		16.7.1	Calculating the equilibrium constant	5
		16.7.2	The meaning of $k_c$ values	5
	16.8	Le Cha	telier's principle	С
		16.8.1	The effect of concentration on equilibrium	С
		16.8.2	The effect of temperature on equilibrium	С
		16.8.3	The effect of pressure on equilibrium	2
	16.9	Industr	ial applications	5
	16.10	)Summa	ary	5
17	Elect	rochen	nical Reactions - Grade 12 319	9
	17.1	Introdu	ction	9
	17.2	The Ga	Ilvanic Cell	)
		17.2.1	Half-cell reactions in the Zn-Cu cell $\ldots \ldots \ldots \ldots \ldots \ldots \ldots \ldots 32$	1
		17.2.2	Components of the Zn-Cu cell	2
		17.2.3	The Galvanic cell	3
		17.2.4	Uses and applications of the galvanic cell $\ldots \ldots \ldots \ldots \ldots \ldots \ldots 324$	4
	17.3	The Ele	ectrolytic cell	5
		17.3.1	The electrolysis of copper sulphate	5
		17.3.2	The electrolysis of water	7
		17.3.3	A comparison of galvanic and electrolytic cells	3
	17.4	Standa	rd Electrode Potentials	3
		17.4.1	The different reactivities of metals	9
		17.4.2	Equilibrium reactions in half cells	9
		17.4.3	Measuring electrode potential	С
		17.4.4	The standard hydrogen electrode	С
		17.4.5	Standard electrode potentials	3
		17.4.6	Combining half cells	7
		17.4.7	Uses of standard electrode potential	3
	17.5	Balanci	ing redox reactions	2
	17.6	Applica	tions of electrochemistry	7
		17.6.1	Electroplating	7
		17.6.2	The production of chlorine	3
		17.6.3	Extraction of aluminium	9
	17.7	Summa	ary	9

### **IV** Chemical Systems

18	The Water Cycle - Grade 10	355
	18.1 Introduction	355
	18.2 The importance of water	355
	18.3 The movement of water through the water cycle	356
	18.4 The microscopic structure of water	359

18.4.1 The polar nature of water	. 359
18.4.2 Hydrogen bonding in water molecules	. 359
18.5 The unique properties of water	. 360
18.6 Water conservation	. 363
18.7 Summary	. 366
19 Global Cycles: The Nitrogen Cycle - Grade 10	369
19.1 Introduction	. 369
19.2 Nitrogen fixation	. 369
19.3 Nitrification	. 371
19.4 Denitrification	. 372
19.5 Human Influences on the Nitrogen Cycle	. 372
19.6 The industrial fixation of nitrogen	. 373
19.7 Summary	. 374
20 The Hydrosphere - Grade 10	377
20.1 Introduction	. 377
20.2 Interactions of the hydrosphere	. 377
20.3 Exploring the Hydrosphere	. 378
20.4 The Importance of the Hydrosphere	. 379
20.5 lons in aqueous solution	. 379
20.5.1 Dissociation in water	. 380
20.5.2 lons and water hardness	. 382
20.5.3 The pH scale	. 382
20.5.4 Acid rain	. 384
20.6 Electrolytes, ionisation and conductivity	. 386
20.6.1 Electrolytes	. 386
20.6.2 Non-electrolytes	. 387
20.6.3 Factors that affect the conductivity of water	. 387
20.7 Precipitation reactions	. 389
20.8 Testing for common anions in solution	. 391
20.8.1 Test for a chloride	. 391
20.8.2 Test for a sulphate	. 391
20.8.3 Test for a carbonate	. 392
20.8.4 Test for bromides and iodides	. 392
20.9 Threats to the Hydrosphere	. 393
20.10Summary	. 394
21 The Lithosphere - Grade 11	397
21.1 Introduction	. 397
21.2 The chemistry of the earth's crust	. 398
21.3 A brief history of mineral use	. 399
21.4 Energy resources and their uses	. 400

21.5 Mining and Mineral Processin	g: Gold
21.5.1 Introduction	
21.5.2 Mining the Gold	
21.5.3 Processing the gold or	e
21.5.4 Characteristics and us	es of gold
21.5.5 Environmental impact	s of gold mining 404
21.6 Mining and mineral processing	g: Iron
21.6.1 Iron mining and iron c	re processing
21.6.2 Types of iron	
21.6.3 Iron in South Africa .	
21.7 Mining and mineral processing	g: Phosphates
21.7.1 Mining phosphates .	
21.7.2 Uses of phosphates .	
21.8 Energy resources and their use	es: Coal
21.8.1 The formation of coal	
21.8.2 How coal is removed f	rom the ground
21.8.3 The uses of coal	
21.8.4 Coal and the South A	rican economy
21.8.5 The environmental im	pacts of coal mining
21.9 Energy resources and their use	es: Oil
21.9.1 How oil is formed $\ldots$	
21.9.2 Extracting oil	
21.9.3 Other oil products	
21.9.4 The environmental im	pacts of oil extraction and use
21.10Alternative energy resources .	
21.11Summary	
22 The Atmosphere - Grade 11	421
22.1 The composition of the atmos	phere
22.2 The structure of the atmosph	ere
22.2.1 The troposphere	
22.2.2 The stratosphere	
22.2.3 The mesosphere	
22.2.4 The thermosphere	
22.3 Greenhouse gases and global	varming
22.3.1 The heating of the atr	nosphere
22.3.2 The greenhouse gases	and global warming
22.3.3 The consequences of g	lobal warming
22.3.4 Taking action to comb	bat global warming
22.4 Summary	

23 The Chemical Industry - Grade 12	435
23.1 Introduction	435
23.2 Sasol	435
23.2.1 Sasol today: Technology and production	436
23.2.2 Sasol and the environment	440
23.3 The Chloralkali Industry	442
23.3.1 The Industrial Production of Chlorine and Sodium Hydroxide	442
23.3.2 Soaps and Detergents	446
23.4 The Fertiliser Industry	450
23.4.1 The value of nutrients	450
23.4.2 The Role of fertilisers	450
23.4.3 The Industrial Production of Fertilisers	451
23.4.4 Fertilisers and the Environment: Eutrophication	454
23.5 Electrochemistry and batteries	456
23.5.1 How batteries work	456
23.5.2 Battery capacity and energy	457
23.5.3 Lead-acid batteries	457
23.5.4 The zinc-carbon dry cell	459
23.5.5 Environmental considerations	460
23.6 Summary	461

A GNU Free Documentation License

467

## **Chapter 8**

# Thermal Properties and Ideal Gases - Grade 11

We are surrounded by gases in our atmosphere which support and protect life on this planet. In this chapter, we are going to try to understand more about gases, and learn how to predict how they will behave under different conditions. The kinetic theory of matter was discussed in chapter 2. This theory is very important in understanding how gases behave.

### 8.1 A review of the kinetic theory of matter

The main assumptions of the kinetic theory of matter are as follows:

- Matter is made up of **particles** (e.g. atoms or molecules)
- These particles are constantly moving because they have kinetic energy. The space in which the particles move is the **volume** of the gas.
- There are **spaces** between the particles
- There are **attractive forces** between particles and these become stronger as the particles move closer together.
- All particles have energy. The temperature of a substance is a measure of the average kinetic energy of the particles.
- A change in **phase** may occur when the energy of the particles is changed.

The kinetic theory applies to all matter, including gases. In a gas, the particles are far apart and have a high kinetic energy. They move around freely, colliding with each other or with the sides of the container if the gas is enclosed. The **pressure** of a gas is a measure of the frequency of collisions of the gas particles with each other and with the sides of the container that they are in. If the gas is heated, the average kinetic energy of the gas particles will increase and if the temperature is decreased, so does their energy. If the energy of the particles decreases significantly, the gas liquifies. An **ideal gas** is one that obeys all the assumptions of the kinetic theory of matter. A **real gas** behaves like an ideal gas, except at high pressures and low temperatures. This will be discussed in more detail later in this chapter.



#### Definition: Ideal gas

An ideal gas or perfect gas is a hypothetical gas that obeys all the assumptions of the kinetic theory of matter. In other words, an ideal gas would have identical particles of zero volume, with no intermolecular forces between them. The atoms or molecules in an ideal gas would also undergo elastic collisions with the walls of their container.

#### Definition: Real gas

Real gases behave more or less like ideal gases except under certain conditions e.g. high pressures and low temperatures.

There are a number of laws that describe how gases behave. It will be easy to make sense of these laws if you understand the kinetic theory of gases that was discussed above.

### 8.2 Boyle's Law: Pressure and volume of an enclosed gas

#### Activity :: Demonstration : Boyle's Law

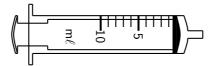
If you have ever tried to force in the plunger of a syringe or a bicycle pump while sealing the opening with a finger, you will have seen Boyle's Law in action! This will now be demonstrated using a 10 ml syringe.

#### Aim:

To demonstrate Boyle's law.

#### Apparatus:

You will only need a syringe for this demonstration.



#### Method:

- 1. Hold the syringe in one hand, and with the other pull the plunger out towards you so that the syringe is now full of air.
- 2. Seal the opening of the syringe with your finger so that no air can escape the syringe.
- 3. Slowly push the plunger in, and notice whether it becomes *more* or *less* difficult to push the plunger in.

#### **Results:**

What did you notice when you pushed the plunger in? What happens to the **volume** of air inside the syringe? Did it become *more* or *less* difficult to push the plunger in as the volume of the air in the syringe decreased? In other words, did you have to apply more or less **pressure** to the plunger as the volume of air in the syringe decreased?

As the volume of air in the syringe decreases, you have to apply more pressure to the plunger to keep forcing it down. The pressure of the gas inside the syringe pushing back on the plunger is greater. Another way of saying this is that as the volume of the gas in the syringe *decreases*, the pressure of that gas *increases*.

#### **Conclusion:**

If the volume of the gas decreases, the pressure of the gas increases. If the volume of the gas increases, the pressure decreases. These results support Boyle's law.

8.2

In the previous demonstration, the volume of the gas decreased when the pressure increased, and the volume increased when the pressure decreased. This is called an **inverse relationship**. The inverse relationship between pressure and volume is shown in figure 8.1.

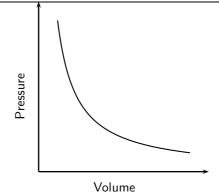


Figure 8.1: Graph showing the inverse relationship between pressure and volume

Can you use the kinetic theory of gases to explain this inverse relationship between the pressure and volume of a gas? Let's think about it. If you decrease the volume of a gas, this means that the same number of gas particles are now going to come into contact with each other and with the sides of the container much more often. You may remember from earlier that we said that *pressure* is a measure of the *frequency of collisions* of gas particles with each other and with the sides of the container they are in. So, if the volume decreases, the pressure will naturally increase. The opposite is true if the volume of the gas is increased. Now, the gas particles collide less frequently and the pressure will decrease.

It was an Englishman named Robert Boyle who was able to take very accurate measurements of gas pressures and volumes using excellent vacuum pumps. He discovered the startlingly simple fact that the pressure and volume of a gas are not just vaguely inversely related, but are *exactly* **inversely proportional**. This can be seen when a graph of pressure against the inverse of volume is plotted. When the values are plotted, the graph is a straight line. This relationship is shown in figure 8.2.

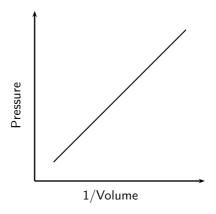


Figure 8.2: The graph of pressure plotted against the inverse of volume, produces a straight line. This shows that pressure and volume are exactly inversely proportional.



Definition: Boyle's Law

The pressure of a fixed quantity of gas is inversely proportional to the volume it occupies so long as the temperature remains constant.

127

#### Important: Proportionality

During this chapter, the terms **directly proportional** and **inversely proportional** will be used a lot, and it is important that you understand their meaning. Two quantities are said to be **proportional** if they vary in such a way that one of the quantities is a constant multiple of the other, or if they have a constant ratio. We will look at two examples to show the difference between *directly proportional* and *inversely proportional*.

#### 1. Directly proportional

A car travels at a constant speed of 120 km/h. The time and the distance covered are shown in the table below.

Time (mins)	<b>Distance</b> (km)	
10	20	
20	40	
30	60	
40	80	

What you will notice is that the two quantities shown are constant multiples of each other. If you divide each distance value by the time the car has been driving, you will always get 2. This shows that the values are proportional to each other. They are **directly proportional** because both values are increasing. In other words, as the driving time increases, so does the distance covered. The same is true if the values decrease. The shorter the driving time, the smaller the distance covered. This relationship can be described mathematically as:

$$y = kx$$

where y is distance, x is time and k is the *proportionality constant*, which in this case is 2. Note that this is the equation for a straight line graph! The symbol  $\propto$  is also used to show a directly proportional relationship.

#### 2. Inversely proportional

Two variables are inversely proportional if one of the variables is directly proportional to the multiplicative inverse of the other. In other words,

or

$$y \propto \frac{1}{x}$$
$$y = \frac{k}{x}$$

This means that as one value gets bigger, the other value will get smaller. For example, the time taken for a journey is inversely proportional to the speed of travel. Look at the table below to check this for yourself. For this example, assume that the distance of the journey is 100 km.

Speed (km/h)	Time (mins)	
100	60	
80	75	
60	100	
40	150	

According to our definition, the two variables are inversely proportional is one variable is *directly* proportional to the *inverse* of the other. In other words, if we divide one of the variables by the inverse of the other, we should always get the same number. For example,

$$\frac{100}{1/60} = 6000$$

If you repeat this using the other values, you will find that the answer is always 6000. The variables are inversely proportional to each other.

We know now that the pressure of a gas is *inversely proportional* to the volume of the gas, provided the temperature stays the same. We can write this relationship symbolically as

$$p \propto \frac{1}{V}$$

This equation can also be written as follows:

$$p = \frac{k}{V}$$

where k is a proportionality constant. If we rearrange this equation, we can say that:

pV = k

This equation means that, assuming the temperature is constant, multiplying any pressure and volume values for a fixed amount of gas will always give the same value. So, for example,  $p_1V_1 = k$  and  $p_2V_2 = k$ , where the subscripts 1 and 2 refer to two pairs of pressure and volume readings for the same mass of gas at the same temperature.

From this, we can then say that:

$$p_1V_1 = p_2V_2$$



**Important:** Remember that Boyle's Law requires two conditions. First, the amount of gas must stay constant. Clearly, if you let a little of the air escape from the container in which it is enclosed, the pressure of the gas will decrease along with the volume, and the inverse proportion relationship is broken. Second, the temperature must stay constant. Cooling or heating matter generally causes it to contract or expand. In our original syringe demonstration, if you were to heat up the gas in the syringe, it would expand and force you to apply a greater force to keep the plunger at a given position. Again, the proportionality would be broken.

the In gas equations, kis a "variable constant". This means that k is constant in a particular set of situations, but in two different sets of situations it has different constant values.

#### Activity :: Investigation : Boyle's Law

Here are some of Boyle's original data. Note that pressure would originally have been measured using a *mercury manometer* and the units for pressure would have been *millimetres mercury* or mm Hg. However, to make things a bit easier for you, the pressure data have been converted to a unit that is more familiar. Note that the volume is given in terms of arbitrary marks (evenly made).

Volume (graduation mark)	Pressure (kPa)	<b>Volume</b> (graduation mark)	Pressure (kPa)
12	398	28	170
14	340	30	159
16	298	32	150
18	264	34	141
20	239	36	133
22	217	38	125
24	199	40	120
26	184		

1. Plot a graph of pressure (p) against volume (V). Volume will be on the x-axis and pressure on the y-axis. Describe the relationship that you see.

- 2. Plot a graph of p against 1/V. Describe the relationship that you see.
- 3. Do your results support Boyle's Law? Explain your answer.



Did you know that the mechanisms involved in *breathing* also relate to Boyle's Law? Just below the lungs is a muscle called the **diaphragm**. When a person breathes in, the diaphragm moves down and becomes more 'flattened' so that the volume of the lungs can increase. When the lung volume *increases*, the pressure in the lungs *decreases* (Boyle's law). Since air always moves from areas of high pressure to areas of lower pressure, air will now be drawn into the lungs because the air pressure *outside* the body is higher than the pressure *in* the lungs. The opposite process happens when a person breathes out. Now, the diaphragm moves upwards and causes the volume of the lungs to *decrease*. The pressure in the lungs will *increase*, and the air that was in the lungs will be forced out towards the lower air pressure outside the body.



### Worked Example 26: Boyle's Law 1

**Question:** A sample of helium occupies a volume of  $160 \text{ cm}^3$  at 100 kPa and 25 °C. What volume will it occupy if the pressure is adjusted to 80 kPa and if the temperature remains unchanged?

#### Answer

Step 4 : Write down all the information that you know about the gas.  $V_1=160\ cm^3$  and  $V_2=$  ?  $p_1=100\ kPa$  and  $p_2=80\ kPa$ 

## Step 1 : Use an appropriate gas law equation to calculate the unknown variable.

Because the temperature of the gas stays the same, the following equation can be used:

 $p_1V_1 = p_2V_2$ 

If the equation is rearranged, then

$$V_2 = \frac{p_1 V_1}{p_2}$$

Step 2 : Substitute the known values into the equation, making sure that the units for each variable are the same. Calculate the unknown variable.

$$V_2 = \frac{100 \times 160}{80} = 200 cm^3$$

The volume occupied by the gas at a pressure of 80kPa, is 200 cm<sup>3</sup>

### Worked Example 27: Boyle's Law 2

**Question:** The pressure on a 2.5 l volume of gas is increased from 695 Pa to 755 Pa while a constant temperature is maintained. What is the volume of the gas under these pressure conditions?

#### Answer

Step 1 : Write down all the information that you know about the gas.  $V_1=2.5$  I and  $V_2=$  ?  $p_1=695$  Pa and  $p_2=755$  Pa

At constant temperature,

$$p_1V_1 = p_2V_2$$

Therefore,

$$V_2 = \frac{p_1 V_1}{p_2}$$

Step 3 : Substitute the known values into the equation, making sure that the units for each variable are the same. Calculate the unknown variable.

$$V_2 = \frac{695 \times 2.5}{755} = 2.3l$$



#### Important:

It is not necessary to convert to Standard International (SI) units in the examples we have used above. Changing pressure and volume into different units involves *multiplication*. If you were to change the units in the above equation, this would involve multiplication on both sides of the equation, and so the conversions cancel each other out. However, although SI units don't have to be used, you must make sure that for each variable you use the *same* units throughout the equation. This is not true for some of the calculations we will do at a later stage, where SI units *must* be used.

#### Exercise: Boyle's Law

- 1. An unknown gas has an initial pressure of 150 kPa and a volume of 1 L. If the volume is increased to 1.5 L, what will the pressure now be?
- 2. A bicycle pump contains 250 cm<sup>3</sup> of air at a pressure of 90 kPa. If the air is compressed, the volume is reduced to 200 cm<sup>3</sup>. What is the pressure of the air inside the pump?
- 3. The air inside a syringe occupies a volume of 10 cm<sup>3</sup> and exerts a pressure of 100 kPa. If the end of the syringe is sealed and the plunger is pushed down, the pressure increases to 120 kPa. What is the volume of the air in the syringe?
- 4. During an investigation to find the relationship between the pressure and volume of an enclosed gas at constant temperature, the following results were obtained.

Volume (cm <sup>3</sup> )	Pressure (kPa)		
40	125.0		
30	166.7		
25	200.0		

- (a) For the results given in the above table, plot a graph of **pressure** (y-axis) against the **inverse of volume** (x-axis).
- (b) From the graph, deduce the relationship between the pressure and volume of an enclosed gas at constant temperature.
- (c) Use the graph to predict what the volume of the gas would be at a pressure of 40 kPa. Show on your graph how you arrived at your answer.

(IEB 2004 Paper 2)

# 8.3 Charles's Law: Volume and Temperature of an enclosed gas

Charles's law describes the relationship between the **volume** and **temperature** of a gas. The law was first published by Joseph Louis Gay-Lussac in 1802, but he referenced unpublished work by Jacques Charles from around 1787. This law states that at constant pressure, the volume of a given mass of an ideal gas increases or decreases by the same factor as its temperature (in kelvin) increases or decreases. Another way of saying this is that temperature and volume are **directly proportional** (figure **??**).



#### Definition: Charles's Law

The volume of an enclosed sample of gas is directly proportional to its absolute temperature provided the pressure is kept constant.



Charles's Law is also known as Gay-Lussac's Law. This is because Charles did not publish his discovery, and it was rediscovered independently by another French Chemist Joseph Louis Gay-Lussac some years later.

Activity :: Demonstration : Charles's Law Aim: To demonstrate Charles's Law using simple materials. Apparatus: glass bottle (e.g. empty glass coke bottle), balloon, bunsen burner, retort stand Method:

- 1. Place the balloon over the opening of the empty bottle.
- 2. Place the bottle on the retort stand over the bunsen burner and allow it to heat up. Observe what happens to the balloon. WARNING: Be careful when handling the heated bottle. You may need to wear gloves for protection.

#### **Results:**

You should see that the balloon starts to expand. As the air inside the bottle is heated, the pressure also increases, causing the volume to increase. Since the volume of the glass bottle can't increase, the air moves into the balloon, causing it to expand.

#### Conclusion:

The temperature and volume of the gas are directly related to each other. As one increases, so does the other.

Mathematically, the relationship between temperature and pressure can be represented as follows:

 $V \propto T$  or V = kT

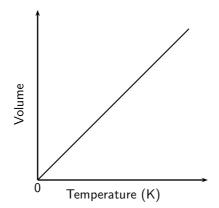
If the equation is rearranged, then...

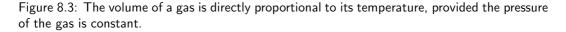
$$\frac{V}{T} = k$$

and, following the same logic that was used for Boyle's law:

$$\frac{V_1}{T_1} = \frac{V_2}{T_2}$$

The equation relating volume and temperature produces a straight line graph (refer back to the notes on proportionality if this is unclear). This relationship is shown in figure 8.3.





However, if this graph is plotted on a **celsius** temperature scale, the zero point of temperature doesn't correspond to the zero point of volume. When the volume is zero, the temperature is actually  $-273.15^{0}$ C (figure 8.4.

A new temperature scale, the Kelvin scale must be used instead. Since zero on the Celsius scale corresponds with a Kelvin temperature of  $-273.15^{\circ}$ C, it can be said that:

Kelvin temperature 
$$(T) = Celsius$$
 temperature  $(t) + 273.15$ 

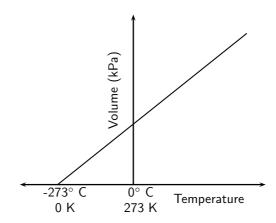


Figure 8.4: The relationship between volume and temperature, shown on a Celsius temperature scale.

At school level, you can simplify this slightly and convert between the two temperature scales as follows:

$$T = t + 273$$
  
or  
$$t = T - 273$$

Can you explain Charles's law in terms of the kinetic theory of gases? When the temperature of a gas increases, so does the average speed of its molecules. The molecules collide with the walls of the container more often and with greater impact. These collisions will push back the walls, so that the gas occupies a greater volume than it did at the start. We saw this in the first demonstration. Because the glass bottle couldn't expand, the gas pushed out the balloon instead.



#### Exercise: Charles's law

The table below gives the temperature (in  $\,^0\text{C})$  of a number of gases under different volumes at a constant pressure.

Volume (I)	He	$H_2$	$N_2O$
0	-272.4	-271.8	-275.0
0.25	-245.5	-192.4	-123.5
0.5	-218.6	-113.1	28.1
0.75	-191.8	-33.7	179.6
1.0	-164.9	45.7	331.1
1.5	-111.1	204.4	634.1
2	-57.4	363.1	937.2
2.5	-3.6	521.8	1240.2
3.0	50.2	680.6	1543.2
3.5	103.9	839.3	1846.2

- 1. On the same set of axes, draw graphs to show the relationship between temperature and volume for each of the gases.
- 2. Describe the relationship you observe.
- 3. If you extrapolate the graphs (in other words, extend the graph line even though you may not have the exact data points), at what temperature do they intersect?
- 4. What is significant about this temperature?



#### Worked Example 28: Charles's Law 1

**Question:** Ammonium chloride and calcium hydroxide are allowed to react. The ammonia that is released in the reaction is collected in a gas syringe and sealed in. This gas is allowed to come to room temperature which is  $32^{\circ}$ C. The volume of the ammonia is found to be 122 ml. It is now placed in a water bath set at  $7^{\circ}$ C. What will be the volume reading after the syringe has been left in the bath for a good while (assume the plunger moves completely freely)?

#### Answer

Step 1 : Write down all the information that you know about the gas.  $V_1=122$  ml and  $V_2=$  ?  $T_1=32^0C$  and  $T_2=7^0C$ 

Step 2 : Convert the known values to SI units if necessary.

Here, temperature must be converted into Kelvin, therefore: T\_1 = 32 + 273 = 305 K T\_2 = 7 + 273 = 280 K

Step 3 : Choose a relevant gas law equation that will allow you to calculate the unknown variable.

$$\frac{V_1}{T_1} = \frac{V_2}{T_2}$$

Therefore,

$$V_2 = \frac{V_1 \times T_2}{T_1}$$

Step 4 : Substitute the known values into the equation. Calculate the unknown variable.

$$V_2 = \frac{122 \times 280}{305} = 112ml$$



#### Important:

Note that here the temperature must be converted to Kelvin (SI) since the change from degrees Celcius involves addition, not multiplication by a fixed conversion ratio (as is the case with pressure and volume.)



#### Worked Example 29: Charles's Law 2

**Question:** At a temperature of 298 K, a certain amount of  $CO_2$  gas occupies a volume of 6 l. What volume will the gas occupy if its temperature is reduced to 273 K?

Answer

Step 1 : Write down all the information that you know about the gas.  $V_1=6\ I$  and  $V_2=?$   $T_1=298\ K$  and  $T_2=273\ K$ 

Step 2 : Convert the known values to SI units if necessary.

Temperature data is already in Kelvin, and so no conversions are necessary.

Step 3 : Choose a relevant gas law equation that will allow you to calculate the unknown variable.

$$\frac{V_1}{T_1} = \frac{V_2}{T_2}$$

Therefore,

$$V_2 = \frac{V_1 \times T_2}{T_1}$$

Step 4 : Substitute the known values into the equation. Calculate the unknown variable.

$$V_2 = \frac{6 \times 273}{298} = 5.5l$$

### 8.4 The relationship between temperature and pressure

The pressure of a gas is directly proportional to its temperature, if the volume is kept constant (figure 8.5). When the temperature of a gas increases, so does the energy of the particles. This causes them to move more rapidly and to collide with each other and with the side of the container more often. Since pressure is a measure of these collisions, the pressure of the gas increases with an increase in temperature. The pressure of the gas will decrease if its temperature decreases.

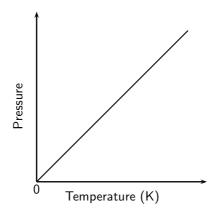


Figure 8.5: The relationship between the temperature and pressure of a gas

In the same way that we have done for the other gas laws, we can describe the relationship between temperature and pressure using symbols, as follows:

$$T \propto p$$
, therefore  $p = kT$ 

We can also say that:

$$\frac{p}{T} = k$$
136

and that, provided the amount of gas stays the same ...

$$\frac{p_1}{T_1} = \frac{p_2}{T_2}$$

?

#### Exercise: More gas laws

- 1. A gas of unknown volume has a temperature of  $14^{\circ}$ C. When the temperature of the gas is increased to  $100^{\circ}$ C, the volume is found to be 5.5 L. What was the initial volume of the gas?
- 2. A gas has an initial volume of 2600 mL and a temperature of 350 K.
  - (a) If the volume is reduced to 1500 mL, what will the temperature of the gas be in Kelvin?
  - (b) Has the temperature increased or decreased?
  - (c) Explain this change, using the kinetic theory of matter.
- 3. A cylinder of propane gas at a temperature of 20°C exerts a pressure of 8 atm. When a cylinder has been placed in sunlight, its temperature increases to 25°C. What is the pressure of the gas inside the cylinder at this temperature?

### 8.5 The general gas equation

All the gas laws we have described so far rely on the fact that at least one variable (T, p or V) remains constant. Since this is unlikely to be the case most times, it is useful to combine the relationships into one equation. These relationships are as follows:

Boyle's law:  $p \propto \frac{1}{V}$  (constant T)

Relationship between p and T: p  $\propto$  T (constant V)

If we combine these relationships, we get p  $\propto \frac{T}{V}$ 

If we introduce the proportionality constant k, we get  $p = k \frac{T}{V}$ 

or, rearranging the equation ...

$$pV = kT$$

We can also rewrite this relationship as follows:

$$\frac{pV}{T} = k$$

Provided the mass of the gas stays the same, we can also say that:

$$\frac{p_1 V_1}{T_1} = \frac{p_2 V_2}{T_2}$$

In the above equation, the subscripts 1 and 2 refer to two pressure and volume readings for the same mass of gas under different conditions. This is known as the **general gas equation**.

Temperature is always in kelvin and the units used for pressure and volume must be the same on both sides of the equation.

#### Important:

Remember that the general gas equation only applies if the mass of the gas is fixed.



#### Worked Example 30: General Gas Equation 1

**Question:** At the beginning of a journey, a truck tyre has a volume of 30 dm<sup>3</sup> and an internal pressure of 170 kPa. The temperature of the tyre is  $16^{0}$ C. By the end of the trip, the volume of the tyre has increased to 32 dm<sup>3</sup> and the temperature of the air inside the tyre is  $35^{0}$ C. What is the tyre pressure at the end of the journey?

#### Answer

Step 1 : Write down all the information that you know about the gas.

 $\begin{array}{l} {\sf p}_1 = 170 \; {\sf kPa} \; {\sf and} \; {\sf p}_2 = ? \\ {\sf V}_1 = 30 \; {\sf dm}^3 \; {\sf and} \; {\sf V}_2 = 32 \; {\sf dm}^3 \\ {\sf T}_1 = 16^0 {\sf C} \; {\sf and} \; {\sf T}_2 = 40^0 {\sf C} \end{array}$ 

Step 2 : Convert the known values to SI units if necessary. Here, temperature must be converted into Kelvin, therefore: T<sub>1</sub> = 16 + 273 = 289 K T<sub>2</sub> = 40 + 273 = 313 K

## Step 3 : Choose a relevant gas law equation that will allow you to calculate the unknown variable.

Use the general gas equation to solve this problem:

$$\frac{p_1 \times V_1}{T_1} = \frac{p_2 \times V_2}{T_2}$$

Therefore,

$$p_2 = \frac{p_1 \times V_1 \times T_2}{T_1 \times V_2}$$

Step 4 : Substitute the known values into the equation. Calculate the unknown variable.

$$p_2 = \frac{170 \times 30 \times 313}{289 \times 32} = 173kPa$$

The pressure of the tyre at the end of the journey is 173 kPa.



#### Worked Example 31: General Gas Equation 2

**Question:** A cylinder that contains methane gas is kept at a temperature of  $15^{\circ}$ C and exerts a pressure of 7 atm. If the temperature of the cylinder increases to  $25^{\circ}$ C, what pressure does the gas now exert? (Refer to table 8.1 to see what an 'atm' is.

Answer Step 1 : Write down all the information that you know about the gas.  $p_1=7$  atm and  $p_2=?$   $\mathsf{T}_1=\mathsf{15}^0\mathsf{C}$  and  $\mathsf{T}_2=\mathsf{25}^0\mathsf{C}$ 

### Step 2 : Convert the known values to SI units if necessary. Here, temperature must be converted into Kelvin, therefore: T<sub>1</sub> = 15 + 273 = 288 K T<sub>2</sub> = 25 + 273 = 298 K

# Step 3 : Choose a relevant gas law equation that will allow you to calculate the unknown variable.

Since the volume of the cylinder is constant, we can write:

$$\frac{p_1}{T_1} = \frac{p_2}{T_2}$$

Therefore,

$$p_2 = \frac{p_1 \times T_2}{T_1}$$

Step 4 : Substitute the known values into the equation. Calculate the unknown variable.

$$p_2 = \frac{7 \times 298}{288} = 7.24atm$$

The pressure of the gas is 7.24 atm.



#### Worked Example 32: General Gas Equation 3

**Question:** A gas container can withstand a pressure of 130 kPa before it will start to leak. Assuming that the volume of the gas in the container stays the same, at what temperature will the container start to leak if the gas exerts a pressure of 100 kPa at  $15^{\circ}$ C?

#### Answer

Step 1 : Write down all the information that you know about the gas.  $p_1=100~kPa$  and  $p_2=130~kPa$   $T_1=15^0C$  and  $T_2=?$ 

#### Step 2 : Convert the known values to SI units if necessary.

Here, temperature must be converted into Kelvin, therefore:  $\mathsf{T}_1=\mathsf{15}+\mathsf{273}=\mathsf{288}\ \mathsf{K}$ 

# Step 3 : Choose a relevant gas law equation that will allow you to calculate the unknown variable.

Since the volume of the container is constant, we can write:

$$\frac{p_1}{T_1} = \frac{p_2}{T_2}$$

Therefore,

$$\frac{1}{T_2} = \frac{p_1}{T_1 \times p_2}$$

Therefore,

$$T_2 = \frac{T_1 \times p_2}{p_1}$$

Step 4 : Substitute the known values into the equation. Calculate the unknown variable.

$$T_2 = \frac{288 \times 130}{100} = 374.4K = 101.4^{\circ}C$$

#### Exercise: The general gas equation

- 1. A closed gas system initially has a volume of 8 L and a temperature of  $100^{\circ}$ C. The pressure of the gas is unknown. If the temperature of the gas decreases to  $50^{\circ}$ C, the gas occupies a volume of 5 L. If the pressure of the gas under these conditions is 1.2 atm, what was the initial pressure of the gas?
- 2. A balloon is filled with helium gas at 27°C and a pressure of 1.0 atm. As the balloon rises, the volume of the balloon increases by a factor of 1.6 and the temperature decreases to 15°C. What is the final pressure of the gas (assuming none has escaped)?
- 3. 25 cm<sup>3</sup> of gas at 1 atm has a temperature of 20°C. When the gas is compressed to 20 cm<sup>3</sup>, the temperature of the gas increases to 28°C. Calculate the final pressure of the gas.

### 8.6 The ideal gas equation

In the early 1800's, Amedeo Avogadro hypothesised that if you have samples of different gases, of the same volume, at a fixed temperature and pressure, then the samples must contain the same number of freely moving particles (i.e. atoms or molecules).



#### Definition: Avogadro's Law

Equal volumes of gases, at the same temperature and pressure, contain the same number of molecules.

You will remember from an earlier section, that we combined different gas law equations to get one that included temperature, volume and pressure. In this equation, pV = kT, the value of k is different for different masses of gas. If we were to measure the amount of gas in moles, then k = nR, where n is the number of moles of gas and R is the universal gas constant. The value of R is 8.3143 J.K<sup>-1</sup>, or for most calculations, 8.3 J.K<sup>-1</sup>. So, if we replace k in the general gas equation, we get the following **ideal gas equation**.

$$pV = nRT$$



#### Important:

- 1. The value of R is the same for all gases
- 2. All quantities in the equation pV = nRT must be in the same units as the value of R. In other words, SI units must be used throughout the equation.

The following table may help you when you convert to SI units.

?

Table 8.1: Conversion table showing different units of measurement for volume, pressure and temperature.

Variable	Pressure ( <b>p</b> )	Volume ( <b>V</b> )	moles ( <b>n</b> )	universal gas constant ( <b>R</b> )	temperature ( <b>K</b> )
SI unit	Pascals (Pa)	m <sup>3</sup>	mol	J.mol.K <sup>-1</sup>	kelvin (K)
Other units	760 mm Hg	$1 m^3 =$			$K = {}^{0}C +$
and conver-	= 1 atm $=$	$1000000$ cm $^3$			273
sions	$101325 \ {\sf Pa} =$	$=$ 1000 dm $^3$			
	101.325 kPa	= 1000 litres			



#### Worked Example 33: Ideal gas equation 1

**Question:** Two moles of oxygen  $(O_2)$  gas occupy a volume of 25 dm<sup>3</sup> at a temperature of 40<sup>0</sup>C. Calculate the pressure of the gas under these conditions.

Answer Step 1 : Write down all the information that you know about the gas. p=? V = 25  $dm^3$  n = 2  $T=40^0C$ 

Step 2 : Convert the known values to SI units if necessary.

$$V = \frac{25}{1000} = 0.025m^3$$
$$T = 40 + 273 = 313K$$

Step 3 : Choose a relevant gas law equation that will allow you to calculate the unknown variable.

$$pV = nRT$$

Therefore,

$$p = \frac{nRT}{V}$$

Step 4 : Substitute the known values into the equation. Calculate the unknown variable.

$$p = 2 \times 8.3 \times 3130.025 = 207832Pa = 207.8kPa$$



#### Worked Example 34: Ideal gas equation 2

**Question:** Carbon dioxide  $(CO_2)$  gas is produced as a result of the reaction between calcium carbonate and hydrochloric acid. The gas that is produced is collected in a 20 dm<sup>3</sup> container. The pressure of the gas is 105 kPa at a temperature of 20<sup>o</sup>C.

What mass of carbon dioxide was produced?

Answer Step 1 : Write down all the information that you know about the gas. p=105~kPa V  $=20~dm^3$  T  $=20^0C$ 

Step 2 : Convert the known values to SI units if necessary.

$$p = 105 \times 1000 = 105000 Pa$$
$$T = 20 + 273 = 293K$$
$$V = \frac{20}{1000} = 0.02m^3$$

Step 3 : Choose a relevant gas law equation that will allow you to calculate the unknown variable.

$$pV = nRT$$

Therefore,

$$n = \frac{pV}{RT}$$

Step 4 : Substitute the known values into the equation. Calculate the unknown variable.

$$n = \frac{105000 \times 0.02}{8.3 \times 293} = 0.86 moles$$

#### Step 5 : Calculate mass from moles

$$n = \frac{m}{M}$$

Therefore,

 $m = n \times M$ 

The molar mass of  $CO_2$  is calculated as follows:

$$M = 12 + (2 \times 16) = 44g.mol^{-1}$$

Therefore,

$$m = 0.86 \times 44 = 37.84q$$



#### Worked Example 35: Ideal gas equation 3

**Question:** 1 mole of nitrogen  $(N_2)$  reacts with hydrogen  $(H_2)$  according to the following equation:

$$N_2 + 3H_2 \rightarrow 2NH_3$$
142

The ammonia  $(NH_3)$  gas is collected in a separate gas cylinder which has a volume of 25 dm<sup>3</sup>. The temperature of the gas is 22<sup>0</sup>C. Calculate the pressure of the gas inside the cylinder.

#### Answer

Step 1 : Write down all the information that you know about the gas. V = 25 dm<sup>3</sup> n = 2 (Calculate this by looking at the mole ratio of nitrogen to ammonia, which is 1:2) T =  $22^{0}$ C

Step 2 : Convert the known values to SI units if necessary.

$$V = \frac{25}{1000} = 0.025m^3$$
$$T = 22 + 273 = 295K$$

Step 3 : Choose a relevant gas law equation that will allow you to calculate the unknown variable.

$$pV = nRT$$

Therefore,

$$p = \frac{nRT}{V}$$

Step 4 : Substitute the known values into the equation. Calculate the unknown variable.

$$p = \frac{2 \times 8.3 \times 295}{0.025} = 195880 Pa = 195.89 kPa$$



#### Worked Example 36: Ideal gas equation 4

**Question:** Calculate the number of air particles in a 10 m by 7 m by 2 m classroom on a day when the temperature is  $23^{\circ}$ C and the air pressure is 98 kPa.

Answer Step 1 : Write down all the information that you know about the gas. V = 10 m  $\times$  7 m  $\times$  2m = 140 m^3 p = 98 kPa T = 23^0C

Step 2 : Convert the known values to SI units if necessary.

$$p = 98 \times 1000 = 98000Pa$$

$$T = 23 + 273 = 296K$$

Step 3 : Choose a relevant gas law equation that will allow you to calculate the unknown variable.

$$pV = nRT$$
143

Therefore,

$$n = \frac{pV}{RT}$$

Step 4 : Substitute the known values into the equation. Calculate the unknown variable.

$$n = \frac{98000 \times 140}{8.3 \times 296} = 5584.5mol$$



#### Worked Example 37: Applying the gas laws

**Question:** Most modern cars are equipped with airbags for both the driver and the passenger. An airbag will completely inflate in 0,05 s. This is important because a typical car collision lasts about 0,125 s. The following reaction of sodium azide (a compound found in airbags) is activated by an electrical signal:

$$2NaN_3(s) \rightarrow 2Na(s) + 3N_2(g)$$

- 1. Calculate the mass of  $N_2(g)$  needed to inflate a sample airbag to a volume of 65 dm<sup>3</sup> at 25 °C and 99,3 kPa. Assume the gas temperature remains constant during the reaction.
- 2. In reality the above reaction is exothermic. Describe, in terms of the kinetic molecular theory, how the pressure in the sample airbag will change, if at all, as the gas temperature returns to 25  $^{\circ}$ C.

#### Answer

# Step 1 : Look at the information you have been given, and the information you still need.

Here you are given the volume, temperature and pressure. You are required to work out the mass of  $N_2$ .

#### Step 2 : Check that all the units are S.I. units

Pressure:  $93,3 \times 10^3$  Pa Volume:  $65 \times 10^{-3}$  m<sup>3</sup> Temperature: (273 + 25) K Gas Constant: 8,31

#### Step 3 : Write out the Ideal Gas formula

$$pV = nRT$$

Step 4 : Solve for the required quantity using symbols

$$n = \frac{pV}{RT}$$

Step 5 : Solve by substituting numbers into the equation to solve for 'n'.

$$n = \frac{99,3 \times 10^3 \times 65 \times 10^{-3}}{8,31 \times (273 + 25)}$$

#### Step 6 : Convert the number of moles to number of grams

 $m = n \times M$  $m = 2,61 \times 28$ m = 73,0g

#### Step 7 : Theory Question

When the temperature decreases the intensity of collisions with the walls of the airbag and between particles decreases. Therefore pressure decreases.

#### Exercise: The ideal gas equation

- 1. An unknown gas has pressure, volume and temperature of 0.9 atm, 8 L and  $120^\circ\text{C}$  respectively. How many moles of gas are present?
- 2. 6 g of chlorine (Cl<sub>2</sub>) occupies a volume of 0.002 m<sup>3</sup> at a temperature of 26°C. What is the pressure of the gas under these conditions?
- 3. An average pair of human lungs contains about 3.5 L of air after inhalation and about 3.0 L after exhalation. Assuming that air in your lungs is at 37°C and 1.0 atm, determine the number of moles of air in a typical breath.
- 4. A learner is asked to calculate the answer to the problem below:

Calculate the pressure exerted by 1.5 moles of nitrogen gas in a container with a volume of 20 dm<sup>3</sup> at a temperature of  $37^{\circ}$  C. The learner writes the solution as follows:  $V = 20 \text{ dm}^3$ 

$$p = \frac{nRV}{T}$$

$$=\frac{1.5\times8.3\times20}{310}$$

 $= 0.8 \ \text{kPa}$ 

- (a) Identify 2 mistakes the learner has made in the calculation.
- (b) Are the units of the final answer correct?
- (c) Rewrite the solution, correcting the mistakes to arrive at the right answer.

### 8.7 Molar volume of gases

It is possible to calculate the volume of a mole of gas at STP using what we now know about gases.

1. Write down the ideal gas equation

pV = nRT, therefore  $V = \frac{nRT}{p}$ 

- 2. Record the values that you know, making sure that they are in SI units You know that the gas is under STP conditions. These are as follows:
  - p = 101.3 kPa = 101300 Pa
  - $\mathsf{n}=1$  mole
  - $\mathsf{R}=\mathsf{8.3}~\mathsf{J}.\mathsf{K}^{-1}.\mathsf{mol}^{-1}$
  - T = 273 K
- 3. Substitute these values into the original equation.

$$V = \frac{nRT}{p}$$
$$V = \frac{1mol \times 8.3J.K^{-1}.mol^{-1} \times 273K}{101300Pa}$$

4. Calculate the volume of 1 mole of gas under these conditions The volume of 1 mole of gas at STP is  $22.4 \times 10^{-3}$  m<sup>3</sup> = 22.4 dm<sup>3</sup>.

### 8.8 Ideal gases and non-ideal gas behaviour

In looking at the behaviour of gases to arrive at the Ideal Gas Law, we have limited our examination to a small range of temperature and pressure. Most gases do obey these laws most of the time, and are called **ideal gases**, but there are deviations at **high pressures** and **low temperatures**. So what is happening at these two extremes?

Earlier when we discussed the kinetic theory of gases, we made a number of assumptions about the behaviour of gases. We now need to look at two of these again because they affect how gases behave either when pressures are high or when temperatures are low.

1. Molecules do occupy volume

This means that when pressures are very high and the molecules are compressed, their volume becomes significant. This means that the total volume available for the gas molecules to move is reduced and collisions become more frequent. This causes the pressure of the gas to be *higher* than what would normally have been predicted by Boyle's law (figure 8.6).

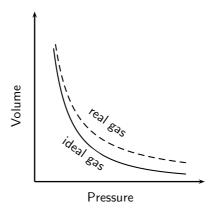


Figure 8.6: Gases deviate from ideal gas behaviour at high pressure.

#### 2. Forces of attraction do exist between molecules

At low temperatures, when the speed of the molecules decreases and they move closer together, the intermolecular forces become more apparent. As the attraction between molecules increases, their movement decreases and there are fewer collisions between them. The pressure of the gas at low temperatures is therefore lower than what would have been expected for an ideal gas (figure 8.7. If the temperature is low enough or the pressure high enough, a real gas will **liquify**.

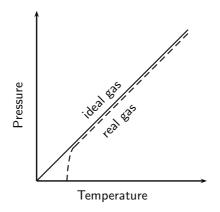


Figure 8.7: Gases deviate from ideal gas behaviour at low temperatures

### 8.9 Summary

- The **kinetic theory of matter** helps to explain the behaviour of gases under different conditions.
- An ideal gas is one that obeys all the assumptions of the kinetic theory.
- A real gas behaves like an ideal gas, except at high pressures and low temperatures. Under these conditions, the forces between molecules become significant and the gas will liquify.
- Boyle's law states that the pressure of a fixed quantity of gas is inversely proportional to its volume, as long as the temperature stays the same. In other words, pV = k or

$$\mathsf{p}_1\mathsf{V}_1=\mathsf{p}_2\mathsf{V}_2.$$

• **Charles's law** states that the volume of an enclosed sample of gas is directly proportional to its temperature, as long as the pressure stays the same. In other words,

$$\frac{V_1}{T_1} = \frac{V_2}{T_2}$$

• The **temperature** of a fixed mass of gas is directly proportional to its pressure, if the volume is constant. In other words,

$$\frac{p_1}{T_1} = \frac{p_2}{T_2}$$

 In the above equations, temperature must be written in Kelvin. Temperature in degrees Celsius (temperature = t) can be converted to temperature in Kelvin (temperature = T) using the following equation:

$$T = t + 273$$
  
147

• Combining Boyle's law and the relationship between the temperature and pressure of a gas, gives the **general gas equation**, which applies as long as the amount of gas remains constant. The general gas equation is pV = kT, or

$$\frac{p_1 V_1}{T_1} = \frac{p_2 V_2}{T_2}$$

• Because the mass of gas is not always constant, another equation is needed for these situations. The **ideal gas equation** can be written as

$$pV = nRT$$

where n is the number of moles of gas and R is the universal gas constant, which is 8.3  $J.K^{-1}.mol^{-1}$ . In this equation, **SI units** must be used. Volume (m<sup>3</sup>), pressure (Pa) and temperature (K).

• The volume of one mole of gas under STP is 22.4 dm<sup>3</sup>. This is called the molar gas volume.

s

#### **Exercise: Summary exercise**

- 1. For each of the following, say whether the statement is **true** or **false**. If the statement is false, rewrite the statement correctly.
  - (a) Real gases behave like ideal gases, except at low pressures and low temperatures.
  - (b) The volume of a given mass of gas is inversely proportional to the pressure it exerts.
  - (c) The temperature of a fixed mass of gas is directly proportional to its pressure, regardless of the volume of the gas.
- 2. For each of the following multiple choice questions, choose the **one correct answer**.
  - (a) Which one of the following properties of a fixed quantity of a gas must be kept constant during a Boyle's law investigation?
    - i. density
    - ii. pressure
    - iii. temperature
    - iv. volume
    - (IEB 2003 Paper 2)
  - (b) Three containers of EQUAL VOLUME are filled with EQUAL MASSES of helium, nitrogen and carbon dioxide gas respectively. The gases in the three containers are all at the same TEMPERATURE. Which one of the following statements is correct regarding the pressure of the gases?
    - i. All three gases will be at the same pressure
    - ii. The helium will be at the greatest pressure
    - iii. The nitrogen will be at the greatest pressure
    - iv. The carbon dioxide will be at the greatest pressure

(*IEB 2004 Paper 2*)

- (c) One mole of an ideal gas is stored at a temperature T (in Kelvin) in a rigid gas tank. If the average speed of the gas particles is doubled, what is the new Kelvin temperature of the gas?
  - i. 4T
  - ii. 2T
  - iii. √2T

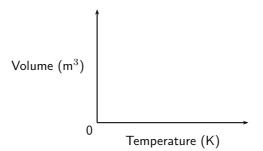
iv. 0.5 T

(*IEB 2002 Paper 2*)

(d) The ideal gas equation is given by  $\mathbf{pV} = \mathbf{nRT}$ . Which one of the following conditions is true according to Avogadro's hypothesis?

а	$p \propto 1/V$	(T = constant)		
b $V \propto T$		(p = constant)		
С	$V\propton$	(p, T = constant)		
d $p \propto T$		(n = constant)		
(DoE Exemplar paper 2, 2007)				

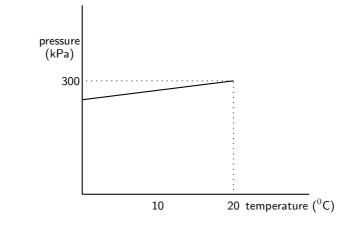
- 3. Use your knowledge of the gas laws to explain the following statements.
  - (a) It is dangerous to put an aerosol can near heat.
  - (b) A pressure vessel that is poorly designed and made can be a serious safety hazard (a pressure vessel is a closed, rigi container that is used to hold gases at a pressure that is higher than the normal air pressure).
  - (c) The volume of a car tyre increases after a trip on a hot road.
- 4. Copy the following set of labelled axes and answer the questions that follow:



- (a) On the axes, **using a solid line**, draw the graph that would be obtained for a fixed mass of an ideal gas if the pressure is kept constant.
- (b) If the gradient of the above graph is measured to be 0.008 m<sup>3</sup>.K<sup>-1</sup>, calculate the pressure that 0.3 mol of this gas would exert.

#### (IEB 2002 Paper 2)

- Two gas cylinders, A and B, have a volume of 0.15 m<sup>3</sup> and 0.20 m<sup>3</sup> respectively. Cylinder A contains 1.25 mol He gas at pressure p and cylinder B contains 2.45 mol He gas at standard pressure. The ratio of the Kelvin temperatures A:B is 1.80:1.00. Calculate the pressure of the gas (in kPa) in cylinder A. (*IEB 2002 Paper 2*)
- 6. A learner investigates the relationship between the Celsius temperature and the pressure of a fixed amount of helium gas in a 500 cm<sup>3</sup> closed container. From the results of the investigation, she draws the graph below:



(a) Under the conditions of this investigation, helium gas behaves like an ideal gas. Explain briefly why this is so.

- (b) From the shape of the graph, the learner concludes that the pressure of the helium gas is directly proportional to the Celcius temperature. Is her conclusion correct? Briefly explain your answer.
- (c) Calculate the pressure of the helium gas at 0  $^{\circ}$ C.
- (d) Calculate the mass of helium gas in the container.

(IEB 2003 Paper 2)

- 7. One of the cylinders of a motor car engine, before compression contains 450 cm<sup>3</sup> of a mixture of air and petrol in the gaseous phase, at a temperature of 30°C and a pressure of 100 kPa. If the volume of the cylinder after compression decreases to one tenth of the original volume, and the temperature of the gas mixture rises to 140°C, calculate the pressure now exerted by the gas mixture.
- 8. In an experiment to determine the relationship between pressure and temperature of a fixed mass of gas, a group of learners obtained the following results:

Pressure (kPa)	101	120	130.5	138
Temperature ( <sup>0</sup> C)	0	50	80	100
Total gas volume (cm $^3$ )	250	250	250	250

(a) Draw a straight-line graph of pressure (on the dependent, y-axis) versus temperature (on the independent, x-axis) on a piece of graph paper. Plot the points. Give your graph a suitable heading.

A straight-line graph passing through the origin is essential to obtain a mathematical relationship between pressure and temperature.

- (b) Extrapolate (extend) your graph and determine the temperature (in <sup>0</sup>C) at which the graph will pass through the temperature axis.
- (c) Write down, in words, the relationship between pressure and Kelvin temperature.
- (d) From your graph, determine the pressure (in kPa) at 173 K. Indicate on your graph how you obtained this value.
- (e) How would the gradient of the graph be affected (if at all) if a larger mass of the gas is used? Write down ONLY increases, decreases or stays the same.

(DoE Exemplar Paper 2, 2007)

you must enclose the copies in covers that carry, clearly and legibly, all these Cover Texts: Front-Cover Texts on the front cover, and Back-Cover Texts on the back cover. Both covers must also clearly and legibly identify you as the publisher of these copies. The front cover must present the full title with all words of the title equally prominent and visible. You may add other material on the covers in addition. Copying with changes limited to the covers, as long as they preserve the title of the Document and satisfy these conditions, can be treated as verbatim copying in other respects.

If the required texts for either cover are too voluminous to fit legibly, you should put the first ones listed (as many as fit reasonably) on the actual cover, and continue the rest onto adjacent pages.

If you publish or distribute Opaque copies of the Document numbering more than 100, you must either include a machine-readable Transparent copy along with each Opaque copy, or state in or with each Opaque copy a computer-network location from which the general network-using public has access to download using public-standard network protocols a complete Transparent copy of the Document, free of added material. If you use the latter option, you must take reasonably prudent steps, when you begin distribution of Opaque copies in quantity, to ensure that this Transparent copy will remain thus accessible at the stated location until at least one year after the last time you distribute an Opaque copy (directly or through your agents or retailers) of that edition to the public.

It is requested, but not required, that you contact the authors of the Document well before redistributing any large number of copies, to give them a chance to provide you with an updated version of the Document.

### MODIFICATIONS

You may copy and distribute a Modified Version of the Document under the conditions of sections A and A above, provided that you release the Modified Version under precisely this License, with the Modified Version filling the role of the Document, thus licensing distribution and modification of the Modified Version to whoever possesses a copy of it. In addition, you must do these things in the Modified Version:

- 1. Use in the Title Page (and on the covers, if any) a title distinct from that of the Document, and from those of previous versions (which should, if there were any, be listed in the History section of the Document). You may use the same title as a previous version if the original publisher of that version gives permission.
- 2. List on the Title Page, as authors, one or more persons or entities responsible for authorship of the modifications in the Modified Version, together with at least five of the principal authors of the Document (all of its principal authors, if it has fewer than five), unless they release you from this requirement.
- 3. State on the Title page the name of the publisher of the Modified Version, as the publisher.
- 4. Preserve all the copyright notices of the Document.
- 5. Add an appropriate copyright notice for your modifications adjacent to the other copyright notices.
- Include, immediately after the copyright notices, a license notice giving the public permission to use the Modified Version under the terms of this License, in the form shown in the Addendum below.
- 7. Preserve in that license notice the full lists of Invariant Sections and required Cover Texts given in the Document's license notice.
- 8. Include an unaltered copy of this License.
- 9. Preserve the section Entitled "History", Preserve its Title, and add to it an item stating at least the title, year, new authors, and publisher of the Modified Version as given on the Title Page. If there is no section Entitled "History" in the Document, create one stating the title, year, authors, and publisher of the Document as given on its Title Page, then add an item describing the Modified Version as stated in the previous sentence.

- 10. Preserve the network location, if any, given in the Document for public access to a Transparent copy of the Document, and likewise the network locations given in the Document for previous versions it was based on. These may be placed in the "History" section. You may omit a network location for a work that was published at least four years before the Document itself, or if the original publisher of the version it refers to gives permission.
- 11. For any section Entitled "Acknowledgements" or "Dedications", Preserve the Title of the section, and preserve in the section all the substance and tone of each of the contributor acknowledgements and/or dedications given therein.
- 12. Preserve all the Invariant Sections of the Document, unaltered in their text and in their titles. Section numbers or the equivalent are not considered part of the section titles.
- 13. Delete any section Entitled "Endorsements". Such a section may not be included in the Modified Version.
- 14. Do not re-title any existing section to be Entitled "Endorsements" or to conflict in title with any Invariant Section.
- 15. Preserve any Warranty Disclaimers.

If the Modified Version includes new front-matter sections or appendices that qualify as Secondary Sections and contain no material copied from the Document, you may at your option designate some or all of these sections as invariant. To do this, add their titles to the list of Invariant Sections in the Modified Version's license notice. These titles must be distinct from any other section titles.

You may add a section Entitled "Endorsements", provided it contains nothing but endorsements of your Modified Version by various parties-for example, statements of peer review or that the text has been approved by an organisation as the authoritative definition of a standard.

You may add a passage of up to five words as a Front-Cover Text, and a passage of up to 25 words as a Back-Cover Text, to the end of the list of Cover Texts in the Modified Version. Only one passage of Front-Cover Text and one of Back-Cover Text may be added by (or through arrangements made by) any one entity. If the Document already includes a cover text for the same cover, previously added by you or by arrangement made by the same entity you are acting on behalf of, you may not add another; but you may replace the old one, on explicit permission from the previous publisher that added the old one.

The author(s) and publisher(s) of the Document do not by this License give permission to use their names for publicity for or to assert or imply endorsement of any Modified Version.

### COMBINING DOCUMENTS

You may combine the Document with other documents released under this License, under the terms defined in section A above for modified versions, provided that you include in the combination all of the Invariant Sections of all of the original documents, unmodified, and list them all as Invariant Sections of your combined work in its license notice, and that you preserve all their Warranty Disclaimers.

The combined work need only contain one copy of this License, and multiple identical Invariant Sections may be replaced with a single copy. If there are multiple Invariant Sections with the same name but different contents, make the title of each such section unique by adding at the end of it, in parentheses, the name of the original author or publisher of that section if known, or else a unique number. Make the same adjustment to the section titles in the list of Invariant Sections in the license notice of the combined work.

In the combination, you must combine any sections Entitled "History" in the various original documents, forming one section Entitled "History"; likewise combine any sections Entitled "Ac-knowledgements", and any sections Entitled "Dedications". You must delete all sections Entitled "Endorsements".

### COLLECTIONS OF DOCUMENTS

You may make a collection consisting of the Document and other documents released under this License, and replace the individual copies of this License in the various documents with a single copy that is included in the collection, provided that you follow the rules of this License for verbatim copying of each of the documents in all other respects.

You may extract a single document from such a collection, and distribute it individually under this License, provided you insert a copy of this License into the extracted document, and follow this License in all other respects regarding verbatim copying of that document.

### AGGREGATION WITH INDEPENDENT WORKS

A compilation of the Document or its derivatives with other separate and independent documents or works, in or on a volume of a storage or distribution medium, is called an "aggregate" if the copyright resulting from the compilation is not used to limit the legal rights of the compilation's users beyond what the individual works permit. When the Document is included an aggregate, this License does not apply to the other works in the aggregate which are not themselves derivative works of the Document.

If the Cover Text requirement of section A is applicable to these copies of the Document, then if the Document is less than one half of the entire aggregate, the Document's Cover Texts may be placed on covers that bracket the Document within the aggregate, or the electronic equivalent of covers if the Document is in electronic form. Otherwise they must appear on printed covers that bracket the whole aggregate.

### TRANSLATION

Translation is considered a kind of modification, so you may distribute translations of the Document under the terms of section A. Replacing Invariant Sections with translations requires special permission from their copyright holders, but you may include translations of some or all Invariant Sections in addition to the original versions of these Invariant Sections. You may include a translation of this License, and all the license notices in the Document, and any Warranty Disclaimers, provided that you also include the original English version of this License and the original versions of those notices and disclaimers. In case of a disagreement between the translation and the original version of this License or a notice or disclaimer, the original version will prevail.

If a section in the Document is Entitled "Acknowledgements", "Dedications", or "History", the requirement (section A) to Preserve its Title (section A) will typically require changing the actual title.

### TERMINATION

You may not copy, modify, sub-license, or distribute the Document except as expressly provided for under this License. Any other attempt to copy, modify, sub-license or distribute the Document is void, and will automatically terminate your rights under this License. However, parties who have received copies, or rights, from you under this License will not have their licenses terminated so long as such parties remain in full compliance.

### FUTURE REVISIONS OF THIS LICENSE

The Free Software Foundation may publish new, revised versions of the GNU Free Documentation License from time to time. Such new versions will be similar in spirit to the present version, but may differ in detail to address new problems or concerns. See http://www.gnu.org/copyleft/.

Each version of the License is given a distinguishing version number. If the Document specifies that a particular numbered version of this License "or any later version" applies to it, you have the option of following the terms and conditions either of that specified version or of any later version that has been published (not as a draft) by the Free Software Foundation. If the Document does not specify a version number of this License, you may choose any version ever published (not as a draft) by the Free Software Foundation.

### ADDENDUM: How to use this License for your documents

To use this License in a document you have written, include a copy of the License in the document and put the following copyright and license notices just after the title page:

Copyright © YEAR YOUR NAME. Permission is granted to copy, distribute and/or modify this document under the terms of the GNU Free Documentation License, Version 1.2 or any later version published by the Free Software Foundation; with no Invariant Sections, no Front-Cover Texts, and no Back-Cover Texts. A copy of the license is included in the section entitled "GNU Free Documentation License".

If you have Invariant Sections, Front-Cover Texts and Back-Cover Texts, replace the "with...Texts." line with this:

with the Invariant Sections being LIST THEIR TITLES, with the Front-Cover Texts being LIST, and with the Back-Cover Texts being LIST.

If you have Invariant Sections without Cover Texts, or some other combination of the three, merge those two alternatives to suit the situation.

If your document contains nontrivial examples of program code, we recommend releasing these examples in parallel under your choice of free software license, such as the GNU General Public License, to permit their use in free software.